SUPREME COURT OF THE UNITED STATES SUMMARY STATEMENT RELATING APPROPRIATION ESTIMATES TO THE CURRENT APPROPRIATION

Fiscal Year 2023 Enacted Appropriation	\$ 141,693,000
	Requirements
	20232024EnactedRequestedAppropriationAppropriation
Salaries and Expenses - Mandatory Salaries and Expenses - Discretionary Salaries and Expenses - Subtotal	\$ 2,896,000 \$ 3,073,000 109,551,000 127,063,000 \$ 112,447,000 \$130,136,000
Care of the Building and Grounds Totals	29,246,000 20,688,000 \$ 141,693,000 \$ 150,824,000
Proposed Increase over Fiscal Year 2023 Appropriation	\$ 9,131,000
Total Requested Budget Authority, Fiscal Year 2024	\$ 150,824,000

SUPREME COURT OF THE UNITED STATES SALARIES AND EXPENSES SUMMARY STATEMENT OF ACCOUNT REQUIREMENTS

	N	landatory	D	iscretionary	Total
Fiscal Year 2023 Enacted Appropriation	\$	2,896,000	\$	109,551,000	\$ 112,447,000
Fiscal Year 2024 Requested Appropriation	\$	3,073,000	\$	127,063,000	\$ 130,136,000
Requested Increase from Fiscal Year 2023 Appropriation	\$	177,000	\$	17,512,000	\$ 17,689,000

SUPREME COURT OF THE UNITED STATES SALARIES AND EXPENSES

For expenses necessary for the operation of the Supreme Court, as required by law, excluding care of the building and grounds, including hire of passenger motor vehicles as authorized by 31 U.S.C. 1343 and 1344; not to exceed \$10,000 for official reception and representation expenses; and for miscellaneous expenses, to be expended as the Chief Justice may approve, [\$109,551,000]*\$127,063,000*, of which \$1,500,000 shall remain available until expended.

In addition, there are appropriated such sums as may be necessary under current law for salaries of the chief justice and associate justices of the court.

SUMMARY OF REQUEST SUPREME COURT OF THE UNITED STATES SALARIES AND EXPENSES FISCAL YEAR 2024 REQUIREMENTS (\$000)

				datory Amount	Discr FTE	etionary Amount	T FTE	otal Amount
	Fis	cal Year 2023 Enacted Appropriation	9	2,896	527	109,551	536	112,447
	Ad	justments to Base to Maintain Current Services*						
ge								
).		Justices						
16	1.	Proposed January 2024 pay adjustment (4.7% for nine months)		122	-	-	-	122
16	2.	Annualization of the 2023 pay adjustment (4.1% for three months)	-	37	-	-	-	3'
16	3.	Benefits increases						
		a. Health benefits		8	-	-	-	8
		b. FICA adjustment	-	9	-	-	-	(
	B.	Court Support Personnel						
16	4.	Proposed January 2024 pay adjustment (5.2% for nine months)	-		-	2,863	-	2,863
17	5.	Annualization of the 2023 pay adjustment (4.6% for three months)	-	-	-	849	-	84
17	6.	Promotions and within-grade increases	-	-	-	534	-	53
17	7. Benefits increases							
		a. Health benefits	-	-	-	267	-	26
		b. FICA adjustment	-	-	-	70	-	7
17	8.	One more compensable day	-	-	-	298	-	29
	C.	Other Adjustments						
17	9.	Inflationary increases for contracts, services, supplies, and equipment	-	-	-	1,003	-	1,00
8	10.	Inflationary increase in GSA space rental costs	-	-	-	18	-	1
18	11.	Annualize IT positions and building security contracts from FY23 request	-	-	1	1,101	1	1,10
18	12.	Annualize applicable funding in P.L. 117-167	-	-	-	4,028	-	4,02
		Subtotal, adjustments to base to maintain current services	-	177	1	11,030	1	11,20
	D.	Program Increases						
18		Expansion of protective activities	-	-	-	5,897	-	5,89
18		New IT security positions	-	-	2.5	585	2.5	58
		Subtotal, program increases	-	-	2.5	6,482	2.5	6,48
	Tot	tal Appropriation Required, Fiscal Year 2024	9	3,073	530.5	127,063	539.5	130,13

SUPREME COURT OF THE UNITED STATES SALARIES AND EXPENSES OBLIGATIONS BY ACTIVITY (\$000)

Activity	Fiscal Year 2022 Actual	Fiscal Year 2023 Assumed	Fiscal Year 2024 Request
Salaries and Expenses, Total Obligations	104,032	118,421	131,136
Unobligated Balance, Start of Year			
Technology Fund	(3,655)	(4,412)	(3,684)
Supplemental	-	(5,245)	-
Unobligated Balance, End of Year			
Technology Fund	4,412	3,684	2,684
Supplemental	5,245	-	-
Salaries and Expenses (expiring)	193	-	-
Appropriations	110,227	112,447	130,136
Mandatory Appropriation	2,789	2,896	3,073
Discretionary Appropriation	98,338	109,551	127,063
Supplemental Appropriation	9,100	-	-

Object Classification (\$000)*

Description	Fiscal Year 2022 Actual	Fiscal Year 2023 Assumed	Fiscal Year 2024 Request
11 Personnel compensation	56,470	58,441	62,493
12 Personnel benefits	21,548	23,142	26,099
13 Benefits of former personnel	0	6	6
21 Travel	1,140	1,448	2,075
22 Transportation of things	60	94	97
23 Rent, communications and utilities	1,477	1,701	1,752
24 Printing and reproduction	125	458	472
25 Other services	12,971	19,121	24,672
26 Supplies and materials	2,369	2,575	2,652
31 Equipment	7,872	11,434	10,819
Total Obligations	104,032	118,421	131,136

SUPREME COURT OF THE UNITED STATES SALARIES AND EXPENSES RELATION OF OBLIGATIONS TO OUTLAYS (\$000)

	Fiscal Year 2022 Actual	Fiscal Year 2023 Assumed	Fiscal Year 2024 Request
Obligations incurred	104,032	118,421	131,136
Obligated balance, start of year	17,684	12,318	13,407
Obligated balance, end of year	(12,318)	(13,407)	(14,660)
Outlays	109,398	117,332	129,884

Personnel Summary

	Fiscal Year 2022 Actual	Fiscal Year 2023 Assumed	Fiscal Year 2024 Request
Total compensable work years:			
Full-time equivalent employment	508	536	539.5

SUPREME COURT OF THE UNITED STATES SALARIES AND EXPENSES TECHNOLOGY FUND OBLIGATIONS AND FINANCING (NO-YEAR FUNDING) (\$000)

	Fiscal Year 2022	Fiscal Year 2023	Fiscal Year 2024
Activity	Actual	Assumed	Request
Unobligated Balance, Beginning of the Year	3,655	4,412	3,684
Deposits	1,500	1,500	1,500
Unobligated Balance, End of the Year	(4,412)	(3,684)	(2,684)
Technology Fund, Total Obligations	743	2,228	2,500

FY 2022 Actual: Purchase of ITSM Cherwell; This system will be used for trouble ticketing, asset management, workflows and Information Technology change management. Purchase of Storage Area Network (SAN) replacement for an existing unit that supports all of the storage requirements in the G-21 Data Center. Purchase of four additional fiber switches that upgrade existing switches to support the faster speeds on the new PowerStore SAN and will additionally have room for future expansion.

FY 2023 Projected: Replacement of Cybersecurity Systems components including an Intrusion Protection System upgrade due to current platform reaching the end of its useful life. Begin evaluation, design and implementation process for court-wide wireless refresh. Procure and implement VPN laptop refresh. Evaluate options, plan for implementation of Multifactor Authentication (MFA) for Court-wide systems.

FY 2024 Request: Procure and implement Court-wide Thin Client refresh; Replacement of End of Life VDI Host Servers. These servers host all of the virtual desktops throughout the Court. Continue the implementation of Court-wide wireless refresh. Continuation of VPN laptop refresh and rollout.

	Summary of Supreme Court Cases								
Term*	Case Filings	Carried Over From	ⁿ Total Cases	Original	In Forma	Total Cases	Total Cases		
I erm.	During Term	Prior Term	I otal Cases	& Paid	Pauperis	Disposed Of	Not Disposed Of		
1980	4,174	970	5,144	2,773	2,371	4,255	889		
1981	4,422	889	5,311	2,957	2,354	4,433	878		
1982	4,201	878	5,079	2,727	2,352	4,201	878		
1983	4,222	878	5,100	2,706	2,394	4,141	959		
1984	4,047	959	5,006	2,590	2,416	4,261	745		
1985	4,413	745	5,158	2,581	2,577	4,275	883		
1986	4,240	883	5,123	2,559	2,564	4,348	775		
1987	4,493	775	5,268	2,593	2,675	4,387	881		
1988	4,776	881	5,657	2,599	3,058	4,829	828		
1989	4,918	828	5,746	2,430	3,316	4,932	814		
1990	5,502	814	6,316	2,365	3,951	5,412	904		
1991	5,866	904	6,770	2,463	4,307	5,828	942		
1992	6,303	942	7,245	2,453	4,792	6,356	889		
1993	6,897	889	7,786	2,454	5,332	6,682	1,104		
1994	6,996	1,104	8,100	2,526	5,574	7,132	968		
1995	6,597	968	7,565	2,467	5,098	6,599	966		
1996	6,634	966	7,600	2,435	5,165	6,689	911		
1997	6,781	911	7,692	2,439	5,253	6,718	974		
1998	7,109	974	8,083	2,394	5,689	7,015	1,068		
1999	7,377	1,068	8,445	2,421	6,024	7,332	1,113		
2000	7,852	1,113	8,965	2,314	6,651	7,713	1,252		
2001	7,924	1,252	9,176	2,218	6,958	8,025	1,151		
2002	8,255	1,151	9,406	2,197	7,209	8,337	1,069		
2003	7,814	1,068	8,882	2,064	6,818	7,790	1,092		
2004	7,496	1,092	8,588	2,045	6,543	7,501	1,087		
2005	8,521	1,087	9,608	2,033	7,575	8,209	1,399		
2006	8,857	1,399	10,256	2,075	8,181	8,895	1,361		
2007	8,241	1,361	9,602	1,974	7,628	8,375	1,227		
2008	7,738	1,228	8,966	1,945	7,021	7,824	1,142		
2009	8,159	1,142	9,301	1,913	7,388	8,096	1,205		
2010	7,857	1,205	9,062	1,895	7,167	7,828	1,234		
2011	7,713	1,239	8,952	1,870	7,082	7,656	1,296		
2012	7,509	1,297	8,806	1,809	6,997	7,602	1,204		
2013	7,376	1,204	8,580	1,874	6,706	7,547	1,033		
2014	7,033	1,033	8,066	1,851	6,215	7,006	1,060		
2015	6,475	1,060	7,535	1,847	5,688	6,506	1,029		
2016	6,305	1,029	7,334	1,857	5,477	6,260	1,074		
2017	6,315	1,075	7,390	2,070	5,320	6,206	1,184		
2018	6,442	1,184	7,626	1,924	5,702	6,528	1,098		
2019	5,411	1,123	6,534	1,828	4,706	5,712	822		
2020	5,307	822	6,129	2,147	3,982	5,232	897		
2021	4,900	897	5,797	2,001	3,796	5,071	726		

Table SC.1 Summary of Supreme Court Cases

*October Term 2021 corresponds with fiscal year 2022.

	Cases Grante	ed Review	Cases Reviewed and Decided	
	Argued This	Disposed of	Without Argument	Cases Granted Review
Term	Term	by Opinion	During Term	During Term
1980	154	152	122	183
1981	184	170	126	201
1982	183	174	119	179
1983	184	174	81	149
1984	175	159	73	185
1985	171	171	106	187
1986	175	174	109	167
1987	167	160	87	180
1988	170	168	107	147
1989	146	146	80	123
1990	125	125	115	141
1991	127	123	77	121
1992	116	115	113	97
1993	99	99	70	99
1994	94	94	69	96
1995	90	90	120	106
1996	90	90	83	87
1997	96	94	51	90
1998	90	88	59	81
1999	83	79	54	92
2000	86	83	127	99
2001	88	85	72	88
2002	84	79	66	91
2003	91	89	52	87
2004	87	85	826	80
2005	<u>90</u>	82	105	78
2006	78	74	280	77
2007	75	72	208	95
2008	87	83	95	88
2009	82	77	95 94	78
2010	86 70	83	84	90
2011 2012	79 77	73 76	137	66 93
	77 79		88	93 76
2013 2014	79 75	77 75	72 112	68
2014 2015	75 82	75 76	112 146	68 81
2015 2016	82 71	68	140 71	81 75
2010	69	63	103	75 78
2017	72	69	56	86
2018	72 73	69 69	105	60
2019	73	69 69	91	72
2020	72 70	63	91 97	72 74
2021	/0	05	71	/4

 Table SC.2

 Summary of Case Dispositions

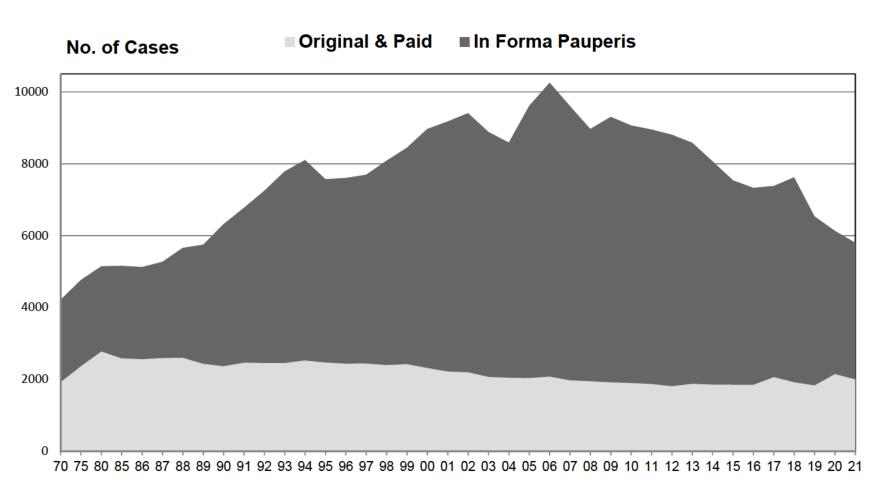
	Including	Capital Cases	
	Applications for Relief	Chambers	Applications for Stay
Term	to Individual Justices	Opinions	in Capital Cases*
1980	1,096	11	32
1981	1,145	7	39
1982	1,077	19	45
1983	1,072	14	76
1984	982	11	62
1985	1,050	6	66
1986	951	11	86
1987	1,001	3	60
1988	1,064	5	90
1989	929	0	71
1990	984	3	55
1991	968	1	74
1992	974	2	76
1993	1,113	2 5 5	79
1994	992	5	82
1995	1,067	5	87
1996	935	1	110
1997	985	1	115
1998	1,100	0	133
1999	1,085	0	132
2000	1,145	1	87
2001	1,006	2	91
2002	1,096	3	99
2003	1,064	2 3 2 3 2 2 3 2 2 2 2 2	86
2004	1,081	3	68
2005	1,236	2	112
2006	1,243	2	71
2007	1,094	3	20
2008	1,167	2	63
2009	1,268	2	60
2010	1,277	2	65
2011	1,256	1	61
2012	1,251	2	44
2013	1,286	1	73
2014	1,313	0	73
2015	1,303	0	47
2016	1,269	0	43
2017	1,425	0	45
2018	1,369	0	39
2019	1,071	0	32
2020	178	0	27
2021	876	0 Istica ara rafarra	15

Table SC.3 Applications to Individual Justices, Including Capital Cases

 2021
 876
 0
 15

 *Some Applications addressed to a Justice are referred to the whole Court for decision.
 15

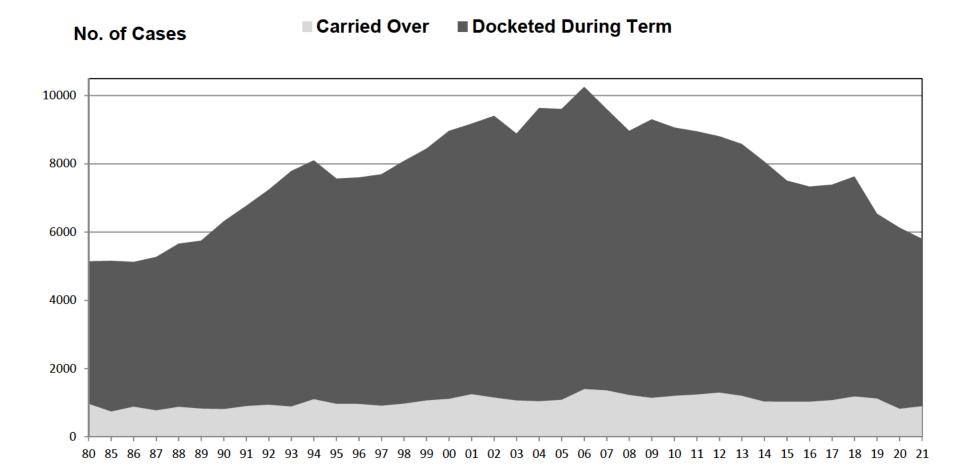
Office of the Clerk



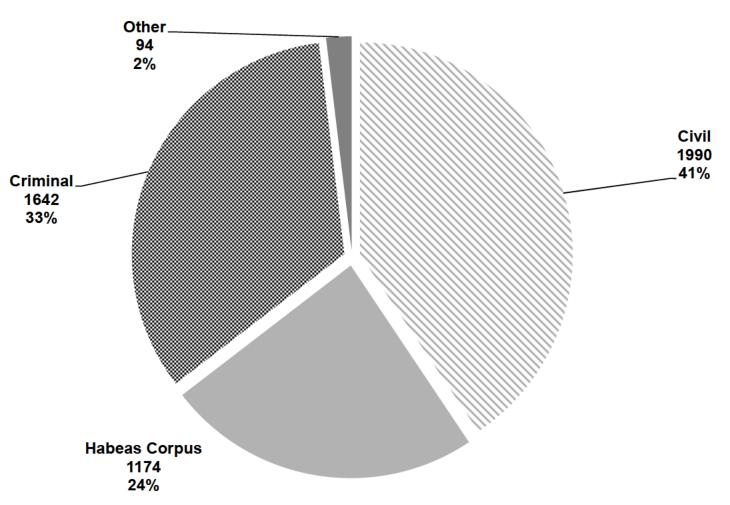
Cases on Docket By Type

Office of the Clerk

Cases Carried Over & Docketed



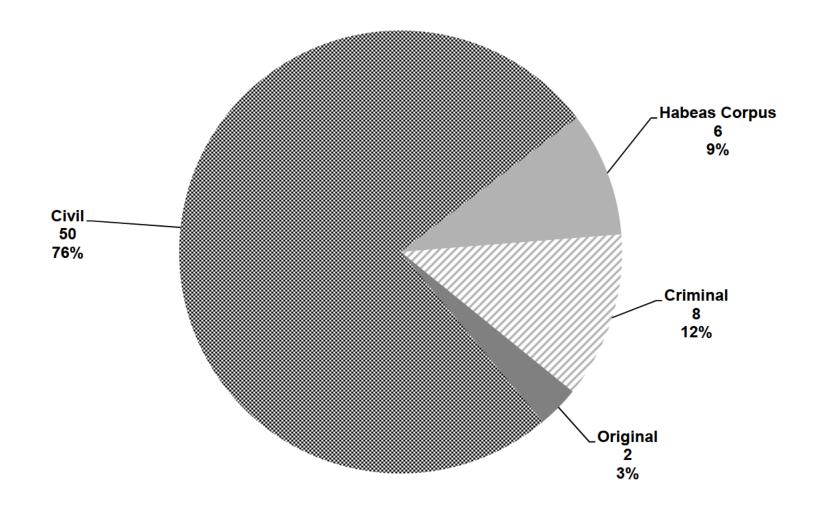
Office of the Clerk



Cases Docketed By Type

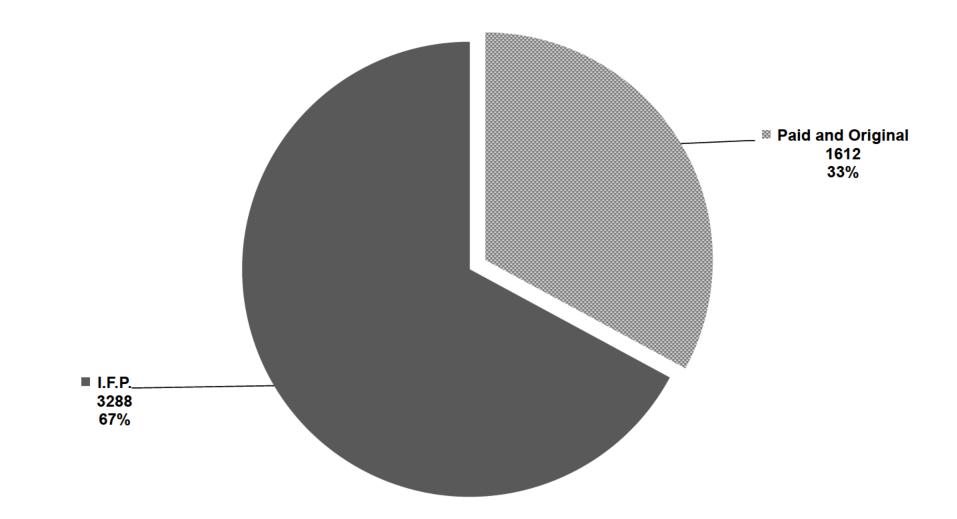
Office of the Clerk

Cases Argued By Type



Office of the Clerk





GENERAL STATEMENT AND INFORMATION

The Supreme Court Salaries and Expenses account funds salaries of the Chief Justice, eight Associate Justices, the Counselor to the Chief Justice, the four Statutory Officers of the Court, and the employees of the Court. The account also funds the necessary expenses of the Court, including printing and binding of the Supreme Court reports, purchasing books for the Supreme Court, and miscellaneous expenses.

The fiscal year (FY) 2024 request for the Court totals \$130,136,000. The request is the sum of \$3,073,000 of mandatory appropriations and \$127,063,000 of discretionary appropriations, including \$1,500,000 of no-year funding for planning and implementing periodic Court-wide technology and automation upgrades.

FISCAL YEAR 2023 APPROPRIATIONS

The judiciary built the FY 2024 discretionary budget request for the Supreme Court Salaries and Expenses account appropriation on the FY 2023 enacted discretionary appropriation, which is \$109,551,000. For bill language, the judiciary used the language from P.L. 117-328, Financial Services and General Government Appropriations Act, 2023.

ADJUSTMENTS TO BASE TO MAINTAIN CURRENT SERVICES

A. JUDGES

1. Proposed 2024 pay adjustment

Mandatory Increase: \$122,000

The judiciary is assuming base federal pay rates will increase by 4.7 percent in January 2024 for an Employment Cost Index (ECI) adjustment. The requested increase provides for the cost of nine months of the anticipated pay raise in FY 2024, from January 2024 to September 2024. (If the ECI adjustment included in the President's FY 2024 budget request is different from this 4.7 percent guidance, the judiciary will revise this line item in its FY 2024 budget re-estimate.)

2. Annualization of assumed 2023 pay adjustment

Mandatory Increase: \$37,000

The requested increase provides for the annualized costs of the 2023 Employment Cost Index (ECI) pay adjustment. As a result, the ECI, federal pay rates for judges increased by 4.1 percent, effective as of January 2023. The requested increase provides for the cost of three months (from October 2023 to December 2023) of the 2023 pay increase in FY 2024.

3. Benefits increase

a. Health benefits

Mandatory Increase: \$8,000

Based on information from the Office of Personnel Management, health benefit premium contributions are projected to increase by an average of 6.6 percent both in January 2023 and January 2024. The requested increase annualizes the 2023 premium increase and includes a ninemonth provision for the increase anticipated for FY 2024.

b. FICA adjustment

Mandatory Increase: \$9,000

Based on information from the Social Security Administration, employer contributions to the Old Age, Survivor, and Disability Insurance (OASDI) portion of the FICA tax will increase in 2023. The salary cap for OASDI increased from \$147,000 to \$160,200 in January 2023. The requested amount is needed to pay the Court's contribution in FY 2024.

B. PERSONNEL

4. Proposed 2024 pay adjustment

Requested Increase: \$2,863,000

The judiciary is assuming federal pay rates will increase by 5.2 percent in January 2024. The requested increase provides for the cost of nine months of the anticipated pay raise in FY 2024, from January 2024 to September 2024. (If the pay adjustment included in the President's FY 2024 budget request is different

from this 5.2 percent guidance, the judiciary will revise this line item in its FY 2024 budget re-estimate.)

5. Annualization of assumed 2023 pay adjustment

Requested Increase: \$849,000

The requested increase provides for the annualized costs of the 2023 pay adjustment for Employment Cost Index (ECI) and locality pay. As a result of the pay adjustment, federal pay rates increased by an average of 4.6 percent, effective as of January 2023. The requested increase provides for the cost of three months (from October 2023 to December 2023) of the 2023 pay increase in FY 2024.

6. Promotions and within-grade increases

Requested Increase: \$534,000

The requested increase provides for promotions and withingrade increases for personnel. The salary plan for Supreme Court employees provides for periodic within-grade increases for staff who receive at least a satisfactory performance rating.

7. Benefits increases

a. Health benefits

Requested Increase: \$267,000

Based on information from the Office of Personnel Management, health benefit premium contributions are projected to increase by an average of 6.6 percent both in January 2023 and January 2024. The requested increase annualizes the 2023 premium increase and includes a ninemonth provision for the increase anticipated for FY 2024.

b. FICA adjustment

Requested Increase: \$70,000

Based on information from the Social Security Administration, employer contributions to the Old Age, Survivor, and Disability Insurance (OASDI) portion of the FICA tax will increase in 2023. The salary cap for OASDI increased from \$147,000 to \$160,200 in January 2023. The requested amount is needed to pay the Court's contribution in FY 2024.

8. One more compensable day

Requested Increase: \$298,000

There is one more compensable day in FY 2024 than in FY 2023. The requested increase adjusts for personnel compensation and benefits associated with one more compensable day.

C. OTHER ADJUSTMENTS

9. Inflationary increases in charges for contracts, services, supplies, and equipment

Requested Increase: 1,003,000

Consistent with guidance from the Office of Management and Budget, this request of \$981,000 is required to fund inflationary increases of 3.0 percent for general operating expenses, such as travel, communications, printing, contractual services, supplies and materials, and furniture and equipment, as well as inflationary increases of 5.0 percent and 4.0 percent for law books and electronic databases respectively.

10. Inflationary increase in GSA space rental costs

Requested Increase: \$18,000

This request represents a 3.0 percent inflationary increase and adjustments in the cost of off-site GSA space rental charges for FY 2024.

11. Annualize IT positions and building security contracts from FY 2023 request

Requested Increase: \$1,101,000

This request annualizes two IT security positions (network engineer and cyber security specialist) and building security contracts, net of one-time costs, provided in the Court's FY 2023 salaries and expenses appropriation.

12. Annualize applicable funding in P.L. 117-167

Requested Increase: \$4,028,000

On August 9, 2022, Congress enacted supplemental funding available for use by the Court in FYs 2022 and 2023. Of the

total appropriation, \$4.4 million addressed Court needs arising in the beginning of FY 2023. The Court's FY 2023 annual budget request was reduced by a corresponding amount. This request adds funding to FY 2024 for on-going needs that were funded by the supplemental appropriation (police pay adjustments and protective activities) in FY 2023.

D. PROGRAM INCREASES

13. Expansion of protective activities

Requested Increase: \$5,897,000

This request would expand security activities conducted by Supreme Court Police to protect the Justices. On-going threat assessments show evolving risks that require continuous protection. Additional funding would provide for contract positions, eventually transitioning to full-time employees, that will augment capabilities of the Supreme Court police force and allow it to accomplish its protective mission.

14. New IT security positions

Requested Increase: \$585,000 (2.5 FTE)

This request adds five new IT engineer positions (2.5 FTE) in cybersecurity, software development, and network engineering. The funding is pro-rated to provide funding for one-half of the fiscal year and would be annualized in the FY 2025 budget request.